

Quality Vinyl Playsets

Are made in the heart of Amish country by Amish craftsman. All structural members are preserved wood covered with vinyl. High density Poly Lumber is used on the decks, rails, and trim. Our goal is to provide you with an environmentally safe, low maintenance swing set.

- Low Maintenance Saves time and money.
- No Painting or Staining
- All Treated Wood
- No Wood Splinters
 All treated wood is covered w/ vinyl.
- Bee Deterrent
 Bees have a tendency to bore into wood.

 Some children react to bee stings.
- Environmentally Safe
 No treated wood exposed.
- Vinyl PVC Construction
 Approximately 80% recycled material used.

- Poly Decking & Rails
 97% recycled milk/water jugs*
 *For every 1 ft. of poly you have recycled 10+/- gal. jugs
- 5/8" x 6" T/G Poly Floor
- Stainless Steel Fasteners
- Powder Coated Brackets & Pipe Rungs
- Shipping Available Nationwide
- Video Assembly Instructions on Select Models
- 20 Year Limited Warranty (Vinyl, Poly)
- 5 Year Limited Warranty (Swings, Slides, etc.)



Table of Contents

CLIFF CLIMBER SERIES

CLIMBER STYLE TOWER WITH NO SANDBOX



#901 Twin Peaks Climber • • • • • • • • • • • • • • • • • • •	2
#601 Smokey Mountain Climber :	3
#201 Cliff Climber Deluxe • • • • • • • • • •	4
#101 Double Climbers Delight • • • • • • • • !	ō
#801 Pikes Peak Climber • • • • • • • • • • • • • • • • • • •	ô
#504 Cliff Climber Pro	7

PLAYHOUSE SERIES

PLAYHOUSE COMBINED WITH SWINGSET



#501 Grand Slam Combo • • • • • • • 24-2!
#402 Playhouse Pleasure • • • • • • 26-22
#305 The Hideaway • • • • • • • 28
#306 The Dream Castle • • • • • • • • 29
#304 Smartside Playhouse • • • • • • • • • 30

FLY HIGH SERIES

COMBINE THE BEST OF BOTH TOWER STYLES



#401 The Quad Maximus Combo · · · · · · 8-9
#302 The Challenger Combo • • • • • • • • 10
#102 Heavy Duty Dandy • • • • • • • • 11
#301 The Triple Decker • • • • • • • • 12-13
#605 Twins Combo • • • • • • • • • • • • • • • • • • •

A FRAME SERIES

FREE STANDING STYLE SWINGSET



#703 Monkey Bar A Frame • • • • • • • • • • • • • • • • • • •	31
#604 Toddler A Frame • • • • • • • • • • • • • • • • • • •	31
#103 High Flyer A Frame • • • • • • • • • • • • • • • • • • •	32
#503 Monkey Bar Slide Stand • • • • • • • • •	33

CLASSIC SERIES

TRADITIONAL STYLE TOWER WITH SANDBOX



#602 Mighty Mac • • • • • • • • • • • 15
#803 Joy Rider • • • • • • • • • • • • • • • • • • •
#704 High Rider • • • • • • • • • • • • • 17
#802 Dizzy Delight · · · · · · · · 18
#903 Happy Time • • • • • • • • • • • • • • 19
#502 Scouts View • • • • • • • • • • • • • • • • • • •
#505 Space Saver Classic • • • • • • • 21
#606 Eagles Nest • • • • • • • • 22
#303 King Classic 23

ACCESSORIES

Custom Deck • • • • • •	•	• •	•	• •	•	•	•	•	• •	• • •	34
Warranty • • • • • •	•		•		•	•	•	•	• •	• • •	35
Colors and Accessories	•		•		•	•	•	•		36	-39
Customer Playsets · · ·			•		•					40	-49



Creating Memories for a Lifetime



- 4'x5'-5' High Cliff Climber
- 4'x5'-7' Add on Deck
- 2 Canopies
- 5' Ladder
- 5' Rockwall-Cargo Net

- 10' Wave Slide
- 14' Scoop Slide
- Tire-Plastic
- 3 Position-10' High Beam
- 2 Swings
- Trapeze
- Buoy Ball Attachment

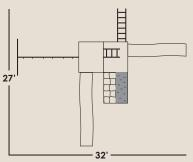
SPECS:

Size: 27' x 32' Border: 118'

Rubber Mulch: 3,922 lb.





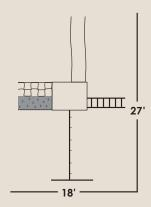


- 4'x5'-5' High Cliff Climber
- Canopy
- 5' Ladder
- 10' Wave Slide
- 5' Rockwall-Cargo Net
- 4 Flags
- Tire-Plastic
- 3 Position-8' Beam
- 2 Swings
- Trapeze

SPECS:

Size: 18' x 27' Border: 90'

Rubber Mulch: 2,209 lb.











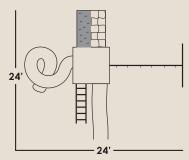
- 5'x5'-5' High Cliff Climber
- Canopy
- 5' Ladder
- 2' Ladder
- 10' Wave Slide
- 5' Rockwall- Cargo Net
- 4 Flags
- Tire-Plastic
- Hand Rail
- Hand Grips
- 7' Turbo Slide
- Supertall Railing
- Captains Wheel
- Telescope
- 3 Position-10' High Beam
- Horse Glider & Adaptor
- Swing
- Trapeze

SPECS:

Size: 24' x 24' Border: 96'

Rubber Mulch: 2,618 lb.

• 2" thick



Almond (Vinyl)

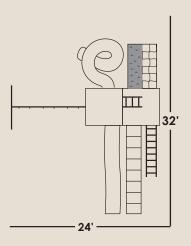


- 5'x5'-5' High Cliff Climber
- 5x5-7' High Add on Deck
- 2 Canopies
- 12' Gangplank
- 5' Rockwall-Cargo Net
- 7' Turbo Slide
- 14' Scoop Slide
- 3 Position-10' High Beam
- 2 Swings
- Trapeze

SPECS:

Size: 32' x 24' Border: 112'

Rubber Mulch: 3,490 lb.









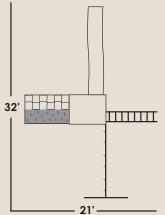


- 4'x5'-7' High Cliff Climber
- Canopy
- 7' Ladder
- 14' Scoop Slide
- 7' Rockwall-Cargo Net
- 3 Position-10' Beam
- Horse Glider & Adaptor
- 2 Swings

SPECS:

Size: 21' x 32' Border: 106'

Rubber Mulch: 3,054 lb.







(Vinyl)

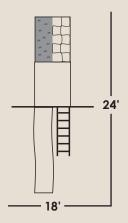
Maroon (Poly)

- 5'x5'-5' High Cliff Climber
- Canopy
- 5' Ladder
- 10' Wave Slide
- 5' Rock Wall-Cargo Net
- Hand Grips
- 2 Position Space Saver Beam
- 2 Swings

SPECS:

Size: 18' x 24' Border: 84'

Rubber Mulch: 1,963 lb.













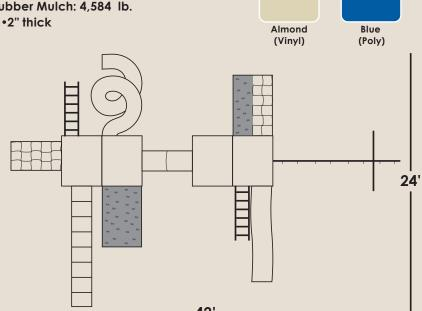
- 4'x5'-5'&7' High Classic Double Tower
- 5'x'5'-5' High Cliff Climber
- 4'x5'-7' High Add on Deck
- 3-Poly Roof
- 2-5' Ladder
- 2-2' Ladder
- 7' Turbo Slide
- 5' Tunnel Tube
- 10' Wave Slide
- 12' Gangplank

SPECS:

Size: 24' x 42 Border: 132'

Rubber Mulch: 4,584 lb.

- Rail on Gangplank
- 7' Rockwall
- 7' Climbing Rope
- 5' Cargo Net
- 5' Rockwall-Cargo Net
- Hand Rail
- 2-Hand Grips
- 3 Position-8' High Beam
- 3' Extension Past A-Frame
- Horse Glider & Adaptor
- 2 Swings
- Trapeze





- 5'x5'-5'&7' High Classic **Double Tower**
- 5'x5'-5' High Cliff Climber
- 2' Ladder
- 5' Ladder
- 2-Poly Roof
- 12' Gangplank
- 14' Scoop Slide
- 10' Scoop Slide

- 7' Turbo Slide
- 7' Rockwall
- 5' Rockwall-Cargo Net
- 5' Tunnel Tube
- Safety Rail & Extended Posts for Tunnel Tube
- Super Tall Railing
- 3 Position-8' High Beam
- 4 Position-10' High Beam

Almond (Vinyl)

Weatherwood (Poly)

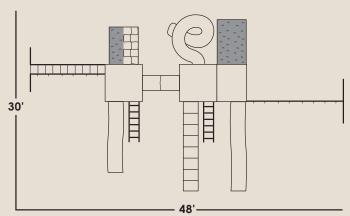
- 4 Swings
- Baby Swing
- 2 Trapeze
- Buoy Ball Attachment

SPECS:

Size: 30' x 48' Border: 156'

Rubber Mulch: 6,545 lb.

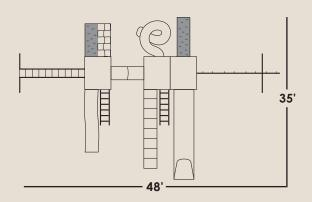
• 2" thick



#302



*Shown with Commercial Grade Slides



- 5'x5'-5'&7' High Classic **Double Tower**
- 5'x5'-5' High Cliff Climber
- 2-5'x5' Poly Roof
- 2-5' Ladder
- 2-2' Ladders

SPECS:

Size: 35' x 48' Border: 166'

Rubber Mulch: 7,636 lb.

- 12' Gangplank
- 7' Rockwall
- 7' Heavy Duty Straight Slide
- 7' Heavy Duty Spiral Slide
- 10' HD Scoop Slide
- 5' Heavy Duty Tunnel Tube
- Safety Rail

- 5' Rockwall-Cargo Net
- Super Tall Railing
- Hand Rail
- 4 Position-10' High 3' Extension Past A Frame
- 2 Swings
- 2 Trapeze
- Monkey Bar Add on













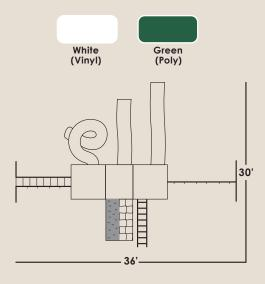
Back View

- 5'x5'-5' High Cliff Climber
- 2-4'x5'-7' High Add on Deck
- 3-Poly Roof
- 7' Ladder
- 5' Ladder
- 10' Wave Slide
- 14' Scoop Slide
- 7' Turbo Slide
- 5' Rockwall-Cargo Net
- Monkey Bar Add On
- 3 Position-10' High Beam
- 2 Hand Rail
- 2 Swings
- Trapeze

SPECS:

Size: 30' x 36' Border: 132'

Rubber Mulch: 4,909 lb.

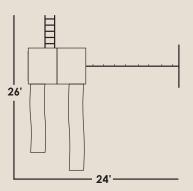


- 4'x5'-4'&7' High Classic **Double Tower**
- Canopy
- 4' Ladder
- 3' Ladder
- 10' Wave Slide
- 14' Scoop Slide
- 3 Position-10' High Beam
- 2 Swings
- Trapeze

SPECS:

Size: 24' x 26' Border: 100'

Rubber Mulch: 2,836 lb.







(Vinyl)

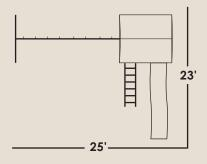
Weatherwood (Poly)

- 5'x8'-5' High Classic Tower
- Canopy
- 5' ladder
- 14' Scoop Slide
- Hand Rail
- 4 Position-10' High Beam
- Horse Glider & Adaptor
- Baby Swing
- 2 Swings
- Beam Attachment for Custom High beam

SPECS:

Size: 23' x 25' Border: 96'


Rubber Mulch: 2,613 lb.







Green (Poly)



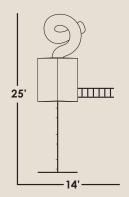


- 4'x5'-5' High Classic Tower
- Canopy
- 5' Ladder
- 5' Spiral Slide
- 3 Position-8' High Beam
- 2 Swings
- Trapeze

SPECS:

Size: 14' x 25' Border: 78'

Rubber Mulch: 1590' lb.









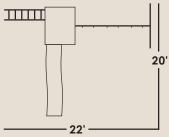
- 4'x5'-5' High Classic Tower
- Canopy
- 5' Ladder
- 10' Wave Slide
- 3 Position-10' High Beam
- 2 Swings
- Trapeze
- Hand Grips
- Beam Attachment for Custom High Beam

SPECS:

Size: 20' x 22' Border: 84'

Rubber Mulch: 1,999 lb.

• 2" thick







*add 10% more for clay to the base price

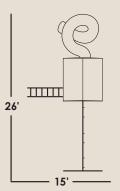


- 5'x5'-5' High Classic Tower
- Plastic Roof
- 5' Ladder
- 2' Ladder
- Super Tall Railing
- 7' Spiral Slide
- 3 Position-8' High Beam
- 2 Swings
- Trapeze

SPECS:

Size: 15' x 26' Border: 82'

Rubber Mulch: 1,772 lb.







(Poly)

Canopy

• 5' Ladder

• 5' Spiral Slide

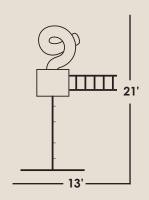
• 2 Position-8' High Beam

• 2 Swings

SPECS:

Size: 13' x 21' Border: 68'

Rubber Mulch: 1,240 lb.









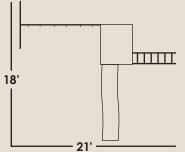


- 4'x5'-5' High Classic Tower
- Canopy
- 5' Ladder
- 10' Wave Slide
- 3 Position-8' High Beam
- 2 Swings
- Trapeze
- Sandbox Cover

SPECS:

Size: 18' x 21' Border: 78'

Rubber Mulch: 1,720 lb.







White (Vinyl)

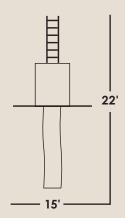
Green (Poly)


- 4'x5'-5' High Classic Tower
- Canopy
- 5' Ladder
- 10' Wave Slide
- 2 Position Space Saver Beam
- 2 Swings

SPECS:

Size: 15' x 22' Border: 72'

Rubber Mulch: 1,410 lb.







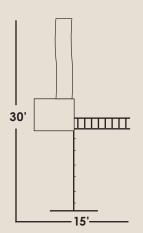
- 4'x5'-7' High Classic Tower
- Canopy
- 7' Ladder
- 14' Scoop Slide
- 2 Sets Hand Rails
- 3 Position-10' High Beam
- Horse Glider & Adaptor
- 2 Swings

SPECS:

Size: 15' x 30' Border: 90'

Rubber Mulch: 2,045 lb.

• 2" thick







(Vinyl)

(Poly)

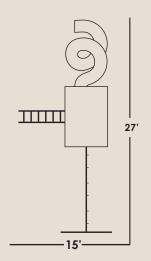
#606 **EAGLES NEST**

- 5'x7'-5' High Classic Tower
- Canopy
- 5' Ladder
- 2' Ladder
- Super Tall Railing
- 7' Spiral Slide
- Fire mans Pole
- Climbing Pole
- Hand Rail
- Hand Grips
- Sandbox Cover
- 3 Position-8' High Beam
- 2 Swings
- Trapeze

SPECS:

Size: 15' x 27' Border: 84'

Rubber Mulch: 1,840 lb.















- 4'x5' Splitlevel Playhouse
- Playhouse Door
- Window
- Bubble Panel
- 12' Gangplank
- 7' Turbo Slide
- 5' Tunnel Tube
- Safety Rail & Extended **Posts for Tunnel Tube**
- 3 Position-8' High Beam
- Horse Glider & Adaptor
- Baby Swing

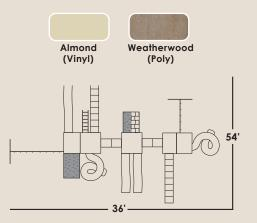
- Trapeze
- 5'x5'-5' High Cliff Climber
- Poly Roof
- 5' Rockwall-Cargo Net
- 2-10' Wave Slide
- Tire-Plastic
- Periscope
- Telescope
- 5' Tunnel Tube

SPECS:

Size: 36' x 54' Border: 180'

Rubber Mulch: 8,836 lb.

- 2" thick
- 5'x5' Classic 5'x7' **High Double Tower**
- Poly Roof
- 12' Gangplank
- 7' Turbo Slide
- Super Tall Railing
- 7' Rockwall
- 7' Climbing Rope
- 14' Scoop Slide
- Captains Wheel
- Sandbox Cover
- 4 Position-10' High Beam
- 4-Swings









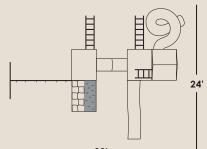
Back View

- 4'x5' Splitlevel Playhouse
- 4'x5'-5' High Cliff Climber
- 1 Playhouse Door
- 3 Windows
- Canopy
- 2-5' Ladder
- 10' Wave Slide
- 7' Turbo Slide
- 5' Tunnel Tube
- Safety Rail & Extended Posts for Tunnel Tube
- 2 Hand Rails
- Closure Rail
- 5' Rockwall-Cargo Net
- 3 Position-8' High Beam
- 2 Swings
- Trapeze

SPECS:

Size: 32' x 54' Border: 112'

Rubber Mulch: 3,490 lb.







Playhouse Series

* This Playhouse is Prebuilt. Your site must be accessible with a 10' wide gate to back up to your site to unload.

Standard Features

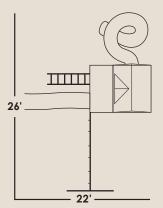
- 6'x5' Playhouse with 3' Porch (6'x8')
- Dormer
- 1 Playhouse Door
- 3 Windows
- Picnic Table-Built In
- 5' Ladder
- 10' Wave Slide
- 7' Turbo Slide
- Hand Grips
- 3 Position-8' High Beam
- 2 Swings
- Trapeze

SPECS:

Size: 22' x 26' Border: 96'

Rubber Mulch: 2,577 lb.

• 2" thick







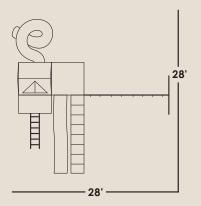
Blue (Poly)

- 5'x5'-7' High Playhouse with Dormer
- 5'x5'-7' Add on Deck
- 4'x5'-5' High Classic Tower
- 2 Playhouse Doors
- 2 Windows
- 7' Ladder
- 2 Set of Hand Grips
- 2 Set of Hand Rails
- 7' Turbo Slide
- 12' Gangplank
- 14' Scoop Slide
- Super Tall Railing
- 4 Position-8' High Beam
- Horse Glider & Adaptor
- Swing
- Trapeze
- Baby Swing

SPECS:

Size: 28' x 28' Border: 112'

Rubber Mulch: 3,563 lb.









*add 10% more for clay to the base price

Playhouse Series

* This Playhouse is Prebuilt. Your site must be accessible with a 10' wide gate to back up to your site to unload.

Standard Features

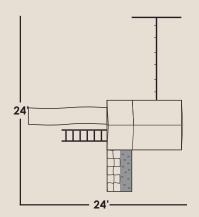
- 6'x10' Smartside Playhouse1 Playhouse Door
- 4 Windows
- 5' Ladder
- 10' Wave Slide
- 5' Rockwall-Cargo Net
- 3 Position-8' High Beam
- 2 Swings
- Trapeze

SPECS:

Size: 24' x 24' Border: 96'

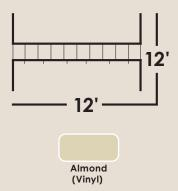
Rubber Mulch: 2,577 lb.

• 2" thick





Green (Poly)



#703

Standard Features

- 3 Position-8' High Monkey Bar Beam with A Frame Monkey Bar End
- Horse Glider & Adaptor
- Baby Swing
- Swing

SPECS:

Size: 12' x 12' Border: 48'

Rubber Mulch: 654 lb.

• 2" thick





#604

Standard Features

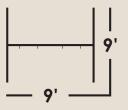
- 2 Position-8' High Beam
- 2-A Frame
- 2 Swings

SPECS:

Size: 9' x 9' Border: 36'


Rubber Mulch: 175 lb.

• 2" thick



Almond (Vinyl)





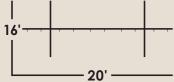
- 5 Position-10' High Beam
- 2-3' Extensions
- 5 Swings

SPECS:

Size: 16' x 20' Border: 72'

Rubber Mulch: 1,472 lb.

• 2" thick



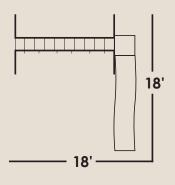
White (Vinyl)

- 2'x2' Monkey Bar Slide Stand
- 1' Wave Slide
- 2 Position-8' High Monkey Bar Beams
- 2 Swings

SPECS:

Size: 18' x 18' Border: 72'

Rubber Mulch: 1,472 lb.













Custom Built Deck

•Call Local Dealer For Price

The only limit is your imagination

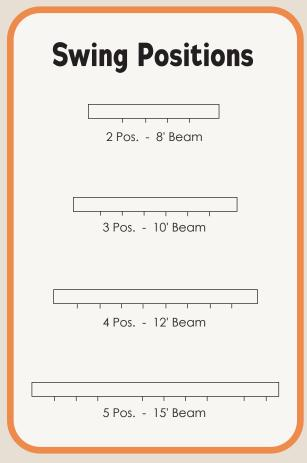
Limited Warranty

Weaver Playsets LLC warrants to the original owner at the original installation address, all structural components such as pvc vinyl, treated wood and poly deck and rail materials are covered by a 20 year warranty. All slides, swings, roof canopies, and accessories are warranted for 5 years from date of original owner. This warranty does not cover wear and tear, failure to properly maintain the product, or damage resulting from misuse, or abuse, or acts of God. Any alteration, addition, or relocation of this product, or if the playset is more than 2 inches off level, will void this warranty. Weaver Playsets LLC reserves the right to make design and construction changes without notice. Warranty does not include surface rust on metal parts and chains, links, etc.

*Swingsets must be level.

Wooden and vinyl playsets are not eligible for commercial ratings, but we manufacture every playset to meet or exceed commercial standards.















Baby Swing



Buoy Ball



Trapeze

5'-7'-9' Deck Height



Adaptive Swing



Plastic Glider Not available in maroon



Daisy Disc



Web Swing



Hammock Swing Only Available in Colors Shown

Slide Options

All plastic options are available in green, blue, yellow, or maroon.



10' Slide 4'-5' Deck Height



*Turbo Slide 5'-7' Deck Height



*5' Tunnel Tube Available in green, yellow, blue, or maroon.

*available in maroon \$200 extra

Climber Options









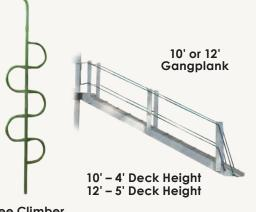
7' or 5' Rope Wall



A Frame







Fireman Pole 5' Deck Height

Tree Climber 5' Deck Height







Built-in Picnic Table**



Sandbox Cover



Kid's Picnic Table**



All plastic options are available in green, blue, yellow, or maroon.

**Available in all vinyl colors

Swing Options



Tire Swing

All options are available in green, blue, or yellow.

Tire Swing and Sandbox cover also available in maroon.



Rubber Tire Black Only

Border Options



*Rubber Mulch



**Rubber Border



***Vinyl Border 4x4



Plastic Border



Turf

- *Colors available in black, blue, red, green, or brown
- **Colors available in black, red, or brown
- ***Colors available in white, ivory or clay

Playhouse Options

Shutters - blue, green, black, Weatherwood, maroon

Siding - white, tan, clay \$100 upcharge for any other color

Shingles - driftwood, green, black \$100 upcharge for any other color \$200 upcharge for metal roof













Model #306 Ft. Wayne, Indiana For standard features see page 29

> Custom Model Defiance, Ohio





Model #201
Auburn, Indiana
For standard features see page 4



Custom Model Peru, Indiana

Model #201 Warren, Ohio For standard features see page 4





Custom Model Geneva, Ohio

Model #601 Johnstown, Ohio

For standard features see page 3





Model # 901 Marysville, Ohio

For standard features see page 2





Model # 201 Massillon, Ohio For standard features see page 4

Model #501
Bluffton, Ohio
For standard features see page 26-27



Model # 401 Perrysville, Ohio For standard features see page 8-9







For more information contact:

Meadow Lark Structures 5250 Kuhl Road Erie, PA 16510

25 814-725-2727

meadowlarkstructures.com/playsets



wplaysets@plainemails.com